


WATER GATE OPENING INDICATOR Limit Switch Box (MD200 Series)

■ High accurate detection of gate opening position even if wide opening range.







Summary

- MD200 Series is a Limit switch box which output contact signals depends on the gate opening, it is suitable for accurate gate operation.
- Two type epicyclic cam will make limit switches depending on rotation of the disk by inputing a shaft rotation of the gate hoist.

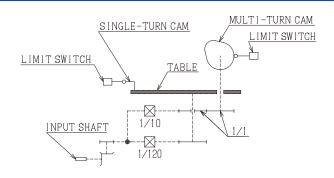
Main specification

Ambient Temperature		-15 to +50℃
Ambient Humidity		30 to 90% RH (Non condensing)
Structure of Main Body		Rainproof
Allowable rotation speed		300r/min.
Input shaft rotation condition		90-100rev/F.S
Allowable radial load		147N(15kg·f)
Allowable thrust load		98N(10kg·f)
Shaft friction torque		0.394N·m(4kg·f-cm)
Weight		Approx. 32kg
Contact specifications	Contact Capacity	AC250V, 10A (load resistance)
	Contact for	MAX. 3pcs
	Multi-turn cam	Accuracy: ±0.025%F.S or less
	Contact for	MAX. 3pcs
	Single-turn cam	Accuracy: ±0.15%F.S or less

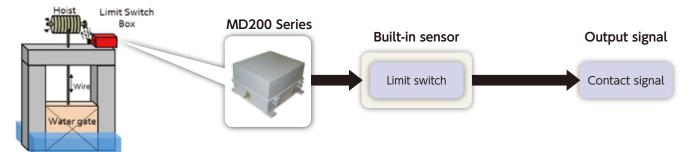
Model name: MD2[A][B]-[C]

Code	Option Type	Option Detail Number
[A]	Multi-turn Cam	2:2pcs, 3:3pcs
[B]	Single-turn Cam	2: 2pcs, 3: 3pcs
[C]	Input shaft direction of rotation	R: Right(C.W) L: Left(C.C.W)

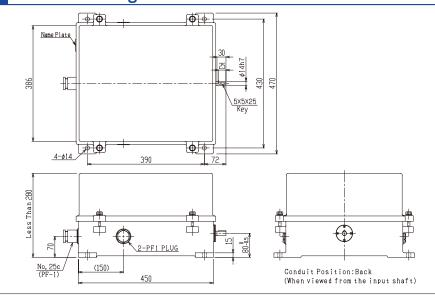
Internal constitution



System configuration



Outline drawing





*Information in this document is subject to change without notice

